


One Size Does Not Fit All: An Assessment of NEEA's Midstream RPP Efforts

IEPEC DENVER, AUGUST 21, 2019



Midstream Introduction









Joe Van Clock



Dulane Moran



- Other NEEA staff (Christine Steinhoff, Beth Littlehales, Nick Leritz)
- Other Apex staff (Lauren Gage)



BACKGROUND

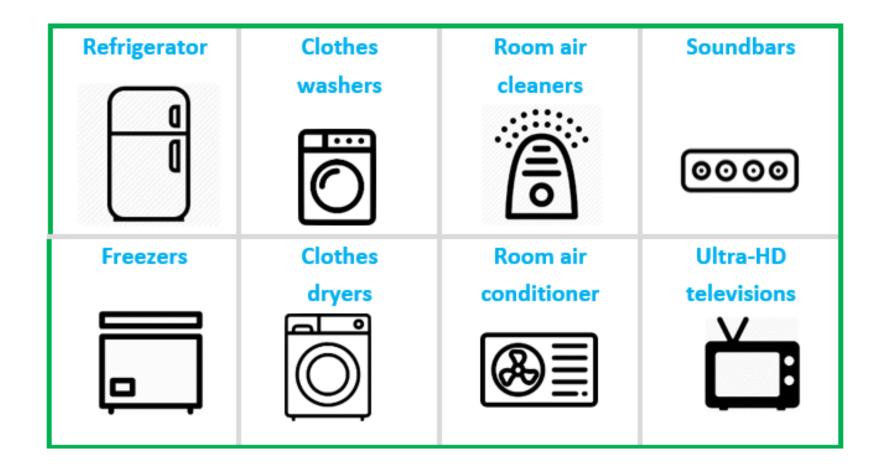


















Midstream Incentives



Specification Revision



Standards



Measurement & Compliance



Emerging Technology



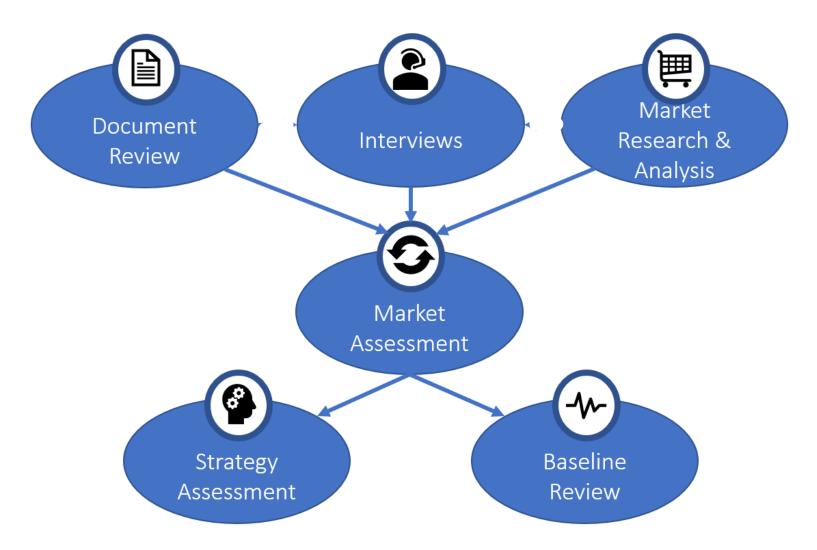
Tracking





Overall Methodology







FINDINGS





Market Segmentation

- Type/configuration
- Energy consumption
- New EE technologies
- Pricing
- Market share

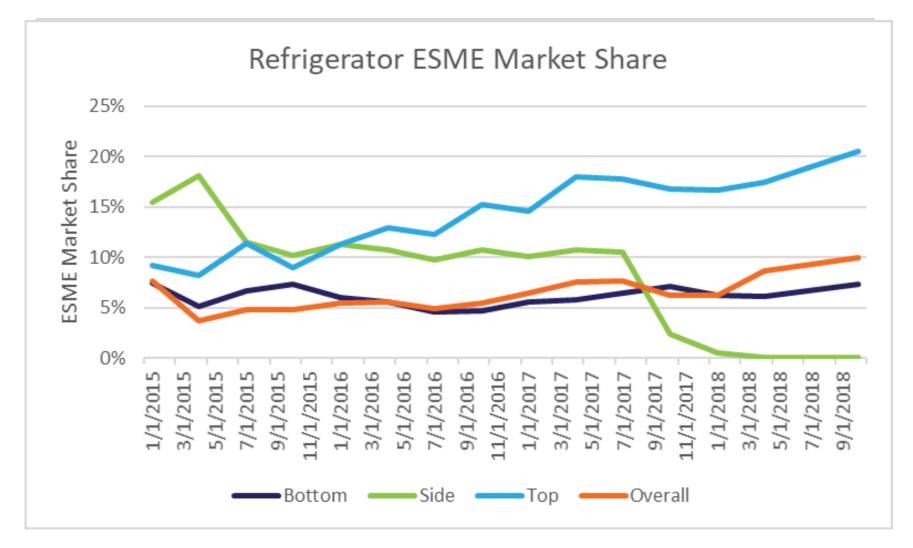
Efficient/ENERGY STAR Market Share

- Market share trends
- Likelihood
- Exceed requirements?
- Metrics vs energy consumption



Refrigerator example

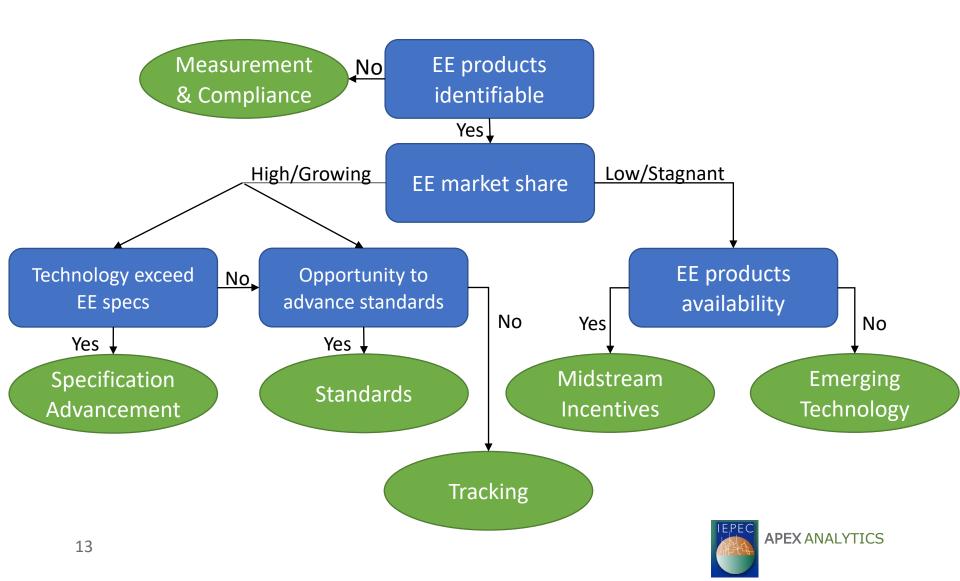








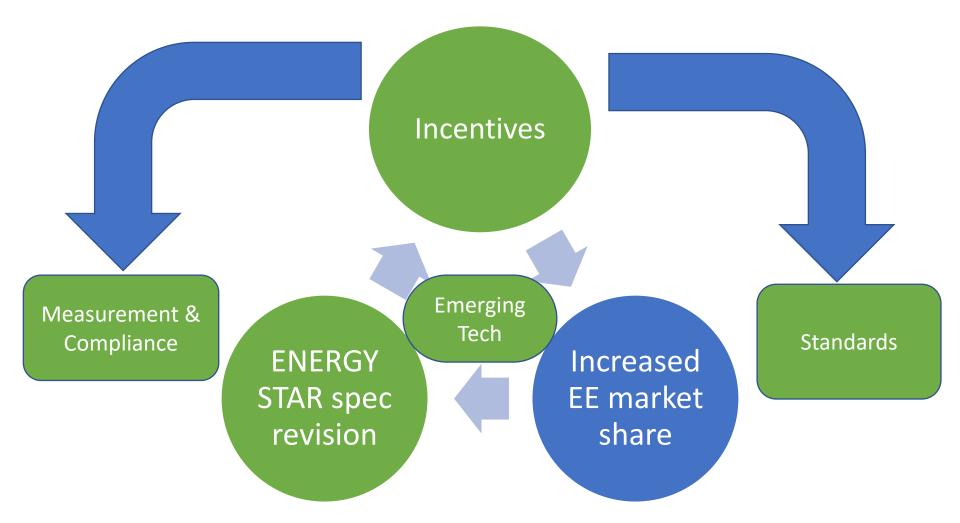
Market Conditions dictate NEEAs strategies



Strategies – Long term



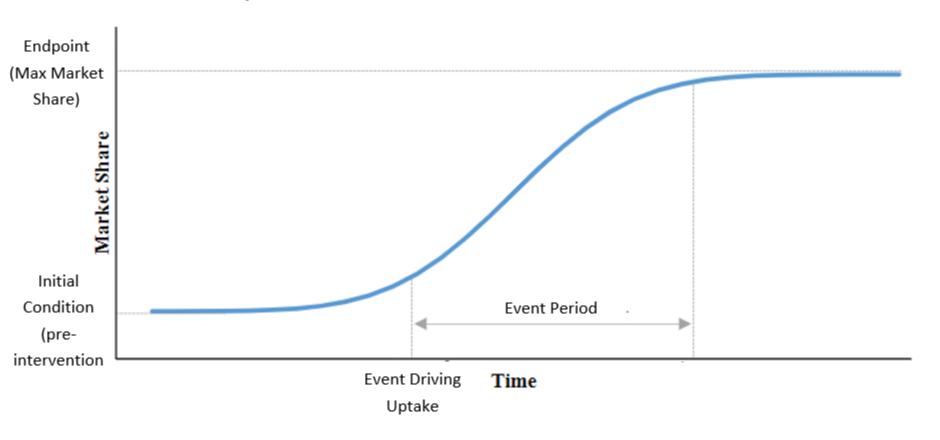
Strategies Evolve Over Product Lifecycle







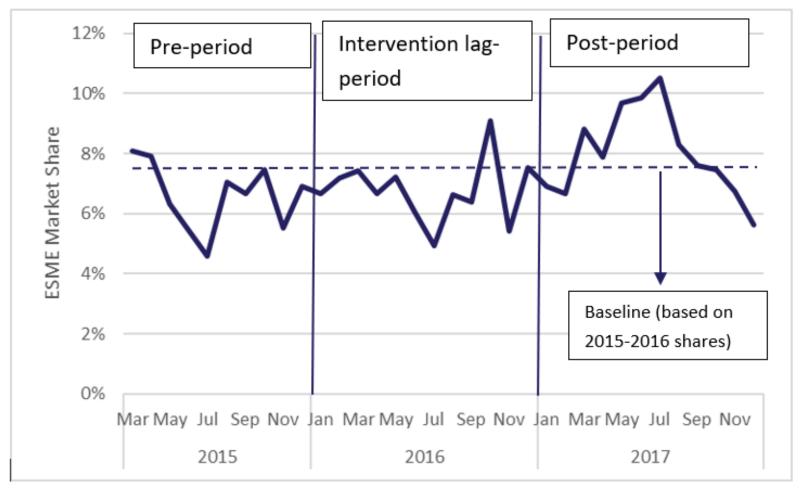
Baselines represent market share of non-intervention







Shelf life, turnover determines lag period







Events

Occur on regular timeline**

Interdependent

Period

Standards: 6 years

ES Spec Revision: 1.5-3 years

End Point

Qualifying models added over time

Product availability outside of RPP

**Current political uncertainty



CLOSING





- Specific market conditions required for midstream incentives
- Proactive planning for a market transformationfocused evaluation
- Product configurations often critical to select intervention strategies
- Measurement & compliance critical to the success of all other intervention strategies
- •An abundance of data != cohesive findings



Forget Midstream – go UPHILL!









Review the IEPEC paper

• Read the full report:

<u>https://neea.org/img/documents/RPP-Evaluation-Final-Report.pdf</u>

- Contact Noah Lieb
 - noahl@apexanalyticsllc.com
- Contact Joe Van Clock
 - joevc@apexanalyticsllc.com





Questions?

